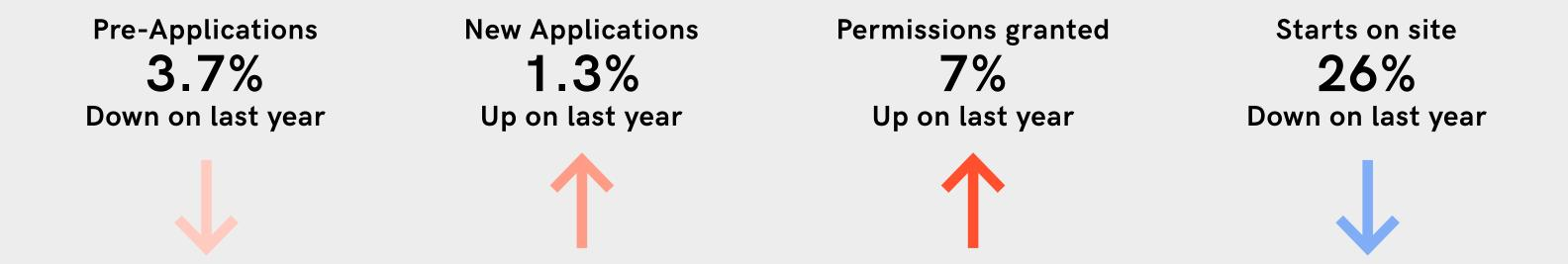



EXECUTIVE SUMMARY - PIPELINE

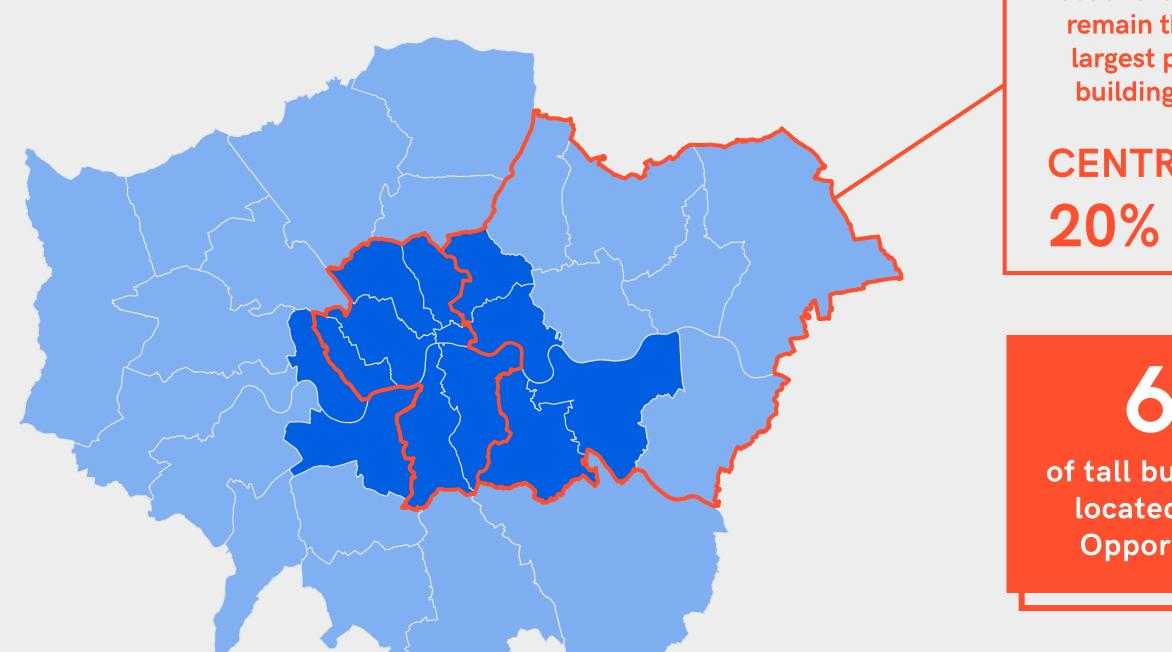






LONDON TALL BUILDINGS SURVEY (MENU) xxx | 6

EXECUTIVE SUMMARY-PIPELINE



East and Central sub-regions remain the areas with the largest proportion of tall buildings in the pipeline

CENTRAL

EAST

44%

66%

of tall building pipeline located in London's **Opportunity Areas**

6% Increase in the number of tall buildings in the pipeline in outer London


OUTER

INNER



of tall buildings pipeline located in London's **Opportunity Areas**

100,000 New homes in the pipeline

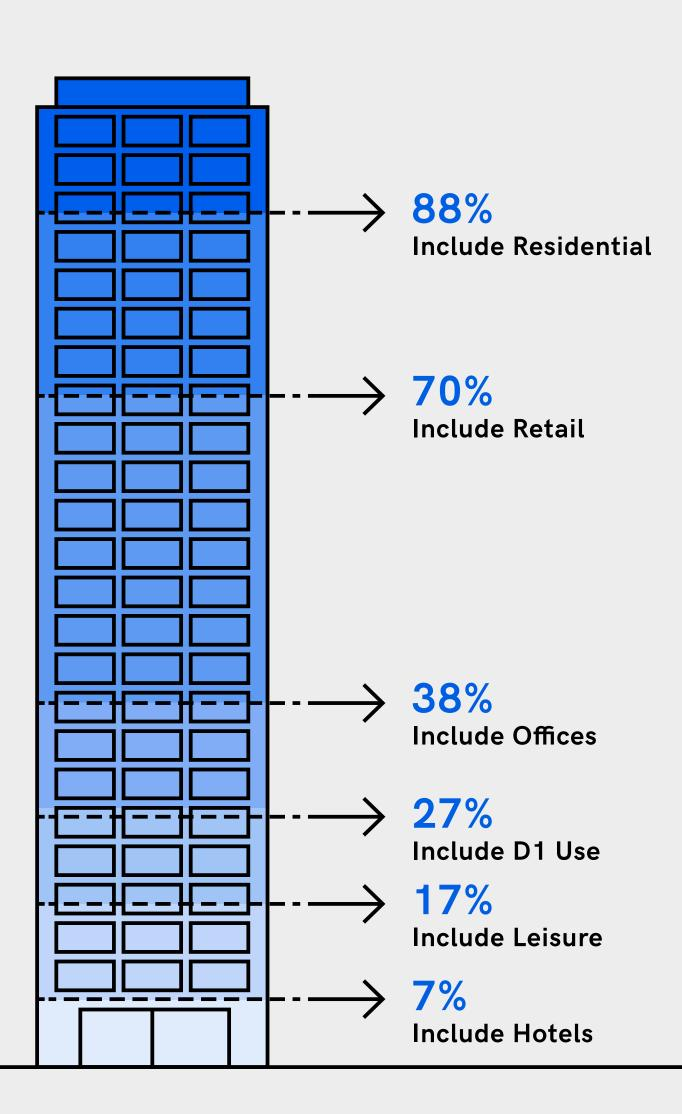


xxx | 7 LONDON TALL BUILDINGS SURVEY (MENU)

EXECUTIVE SUMMARY-2019 COMPLETIONS



Increase on last year











*Delivered in schemes with tall buildings completed in 2019

LONDON TALL BUILDINGS SURVEY (MENU)

EXECUTIVE SUMMARY - POLICY AND REGULATION

Fire Safety: Grenfell changes everything

New rules and regulations are being introduced to make buildings safer in the wake of the Grenfell Tower fire, tackling building management, regulation and construction practices.

Planning: Power to the Boroughs

The new London Plan puts the power to decide what defines a tall building in a given area, where they can be sited, in the hands of the local authority.

Design Quality: It's more than just good looks

With a strengthened commitment to 'exceptional' design quality; the new Plan encourages further use of design review panels and review of designs at long-range, mid, and immediate views.

Better Neighbours: Social and environmental responsibility

Towers should strive to be good neighbours, not just visually but also in the impact they have on the environment, and the physical and mental health of those who inhabit them.

Net Zero: There's a new agenda

Tough new environmental regulations and targets emerge, to boost thermal performance and set buildings on the path to achieving net zero.

LONDON TALL BUILDINGS SURVEY (MENU)